TUB DOCKING STATION

for Installing Freestanding Bathtubs

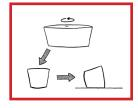


Installing a freestanding tub the traditional way isn't super complicated, but it is cumbersome and a lot can go wrong.

The Old Way

Docking Station Way

Must tilt tub on side and lift to connect tailpiece - increases risk of scratches and cracks





No tilting or lifting required to attach tailpiece before placing tub - decreases risk of scratches and cracks

High damage risk when lifting and lowering tub to insall





Low damage risk because no lifting or lowering required for tub installation

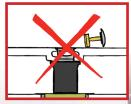
Lifting and lowering installation requires more labor and adds cost to project

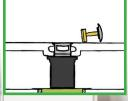




Sliding tub into place to install **requires less labor** and **helps control cost** of project

Impossible to snake without removing tub completely to gain access





Removable clicker drain allows easy access to snake drain and clear clogs

> EZ-Click™ drain is included and available in multiple finishes



In stock and ready to ship for you to provide customers this innovative solution to quickly and easily install freestanding bathtubs whenever they make a purchase!

Please Scan QR Code to the left or visit mountainplumbing.com/tub-docking-station to Learn More!

BDWOF-DSTub Docking Station